

RV Products Air Conditioners and Heat Pumps



Coleman-Mach RV air conditioners have been made in Wichita, Kansas, for over 45 years, with nearly five million units produced during that time. A commitment to quality, outstanding selection of products and a warranty you can rely on— Coleman-Mach is the name in RV air conditioners that you can trust. Every time.





9000 SERIES CEILING ASSEMBLY ("Air Distribution Box (ADB)"

Order with most Coleman-Mach air conditioner upper units. The **61365** model is heat-ready; you can add an optional heat kit. Control knobs mounted on end for best visibility and ease of operation. Designed with a special contour to fit snugly against convex vehicle ceilings. Only two inches thick and weighs just over 6 pounds. Filter replacement is convenient and easy to perform.

<u>POPULAR OPTION:</u> SOLAR-PAL™ RV BATTERY REPLENISHER

ENERGIZED!

Prevents expensive auxiliary battery replacement. Converts solar energy into a continuously feeding source of fresh charge for your battery. Attaches easily to any full-sized Coleman®-Mach® RV air conditioner. Reduces freeze damage. Self-regulating to prevent overcharging

60403 Solar Pal Charger #7330A4101 1



GREAT SELECTION—Coleman-Mach rooftop RV air conditioners come in many styles to suit any use. Choose between the low-profile Polar Series and the traditional sized units, choose Black or Arctic White shrouds for most models, or for versatility look into a heat pump model. Going offroad? Coleman-Mach has the Roughneck model for you.

Heat and Cool

HEAT KIT—You can add an electric heat kit to any heat-ready Coleman-Mach air conditioner. The heat kit provides 5,600 BTU heating output to take away that morning chill without running your furnace.



CONDENSOR PUMP—Many Coleman-Mach air conditioner models come with a condensor pump that makes sure any water generated by the air conditioner's condensor will be whisked away instead of pooling on your rooftop.


Coleman-Mach



RV Products Air Conditioners: Coleman®-Mach® 480X4 AND 480X8 SERIES HEAT PUMP

MACH 15 HP2™ HIGH PERFORMANCE AND MACH POWER SAVER HEAT PUMP

Now charged with (ECO-Friendly) R-410A. Air conditions your RV with a whopping 15,000 nominal BTUH cooling capacity. Economically heats your RV also, with 12,700 BTUHs of available heat. A back-up electric heat strip provides additional heat for those extra chilly mornings. HP2 provides electric heat to use in moderate temperatures; lets you save your LP gas furnace for the really cold conditions. Copper tubing is rifled inside to create turbulence in the coolant, enhancing the system's ability to dissipate heat.



HEAT PUMP AIR CONDITIONER COMPONENTS

Order #	Mfr. #	Description	
STEP 1: Choose one Upper Unit, required for all configurations			
63150	#48004-876	Upper Unit Only, Mach 15 Heat Pump, Arctic White	•
61369	#48004-879	<u>NEW!</u> Upper Unit Only, Mach 15 Heat Pump, Black	*
61743	#48058-876	<u>NEW!</u> Upper Unit Only, 13.5 Power Saver Heat Pump, Arctic White	•
61386	#48058-879	<u>NEW!</u> Upper Unit Only, Power Saver Heat Pump, Black	•
61384	#48068-879	NEW! Upper Unit Only, Power Saver Heat Pump Solar, Black	♦
STEP 2: One Air Distribution Box (ADB) required for NON-DUCTED ceiling configurations only			
61350	#9530G715	NEW! Heat-Ready Ceilling Assembly, Free Delivery, White	
<u>OR</u> -STEP	2: Both required	for LATERAL DUCTED configurations only	
61351	#8530D735	<u>NEW!</u> Heat Ready Ceiling Assembly, Lateral Ducted, White	
65659	#8530A3451	Thermostat for Heat Pump (Refer to page 16 for more details)	
STEP 3: Op	otions for HP2 He	at Pump Air Conditioner	
67306	#9233A4551	Electric Heat Kit for Heat-Ready Ceiling Assemblies (Not for Mach 8)	
60775	#8330B6301	Chillgrille Plenum, no control package, to duct supply air towards the front and rear of coach (See page 15)	
60403	#7330A4101	Solar Pal Charger, 5 Watts (See page 1)	
66567	#6703-3302	Replacement Filter for Non-Ducted 7330/8330 Series	
60962	#6798A3761	Replacement Filter for Ducted Models	
65490	#6798-3751	Replacement Filter, 16" x 16" (Ducted Ceiling used on most Fleetwood Units)	

COAST EXCLUSIVE BRANDS: $COLEMAN^{\textcircled{R}}$ -MACH $^{\textcircled{R}}$

Coleman-Mach



Coleman®-Mach® 48203A8765 SERIES ROUGHNECK

ROUGHNECK — IT'S TOUGH!

Now charged with (ECO-Friendly) R-410A. Takes you where no road has gone before. Specially equipped to handle the jarring and vibrations that come with the territory, whether you're in construction, the oil field, or just taking the back roads to your favorite fishing hole. Tough enough to beat the heat, too, with a 13,500 BTUH nominal cooling capacity.



SPECIFICATIONS	ROUGHNECK 48203A8765	
Cooling Capacity (Nominal BTUH)	13,500	
Locked Rotor Cooling Amps	63.0	
Running Watts/Cooling (1)	1,650	
Running Watts/Cooling (2)	1,900	
Running Watts/Heating (3)	1,800	
Electrical Rating	115V 60HZ 1 Phase	
Delivered BTU Heating Output*	5,600	
Approximate Full-Load Amps:		
Cooling	15.3	
Heating	16.0*	
Evaporator Air Delivery CFM	320 CFM-High Speed	
Unit Weight (lbs)**	85.5	
Dimensions (Exterior Shroud)	13.8" H x 26.1" W x 38" L	
* Optional Heater Assembly. **Installed weight will varry with Ceiling Package option. (1) Cooling A.R.I. Standard Condioning 80° F. DB/67° F. WB Indoor, 95° F. DB Outdoor at 115VAC. (2) Cooling A.R.I. Standard Conditioning 95° F. DB/71° F. WB Indoor, 115° F. DB Outdoor at 103.5VAC. (3) 47° F. Outdoor Temperature.		

ROUGHNECK AIR CONDITIONER COMPONENTS

Order #	Mfr. #	Description
STEP 1: Choose one Upper Unit, required for all configurations		
63146	#48203B9665	Heavy Duty Upper Unit Only, Arctic White
STEP 2: One Air Distribution Box (ADB) required for NON-DUCTED ceiling configurations only		
61365	#9330F715	NEW! Cool/Heat-Ready Ceilling Assembly, Free Delivery, White
OR—STEP 2: One Air Distribution Box (ADB) for LATERAL DUCTED configurations only		
63130	#8330A733	Cool-Only Ceiling Assembly, Lateral Ducted, without Thermostat, White
61360	#8330D735	NEW! Heat Ready Ceiling Assembly, Lateral Ducted, without Thermostat, White
61357	#7330F3361	Thermostat, Analog, Cool-Only, 12 Volt Wall-Mount, White (Refer to page 16 for more details)
60277	#7330G3351	Thermostat, Analog, Heat/Cool, 12 Volt Wall-Mount, White (Refer to page 16 for more details)
64444	#8330-763	MCD (Manual Control Ducted) ADB, Cool-Only, White (no thermostat required)
<u>OR</u> -STEP	2: One Air Distri	bution Box (ADB) for DUCTED PARK MODELS only
63126	#8330A743	Cool Only ADB, 24-V, w/o Thermostat
64680	#7330B3441	Thermostat, Standard 24-V
STEP 3: Op	ptions for Rough	neck Air Conditioner
67306	#9233A4551	Electric Heat Kit for Heat-Ready Ceiling Assemblies (Not for Mach 8)
60775	#8330B6301	Chillgrille Plenum, no control package, to duct supply air towards the front and rear of coach (See page 15)
60403	#7330A4101	Solar Pal Charger, 5 Watts (See page 1)
66567	#6703-3302	Replacement Filter for Non-Ducted 7330/8330 Series
60962	#6798A3761	Replacement Filter for Ducted Models
65490	#6798-3751	Replacement Filter, 16" x 16" (Ducted Ceiling used on most Fleetwood Units)

COAST EXCLUSIVE BRANDS: $COLEMAN^{\textcircled{R}}$ -MACH $^{\textcircled{R}}$



Coleman[®]-Mach[®] 48204 SERIES

MACH 15[™] RV AIR CONDITIONER

DELIVERS THE HIGHEST AIRFLOW RATE AVAILABLE.

Now charged with (eco-friendly) R-410A. No matter what you're driving, we've got your air conditioner. Want to take cooling power to the max? The Mach 15[™] is the world's most powerful RV air conditioner with the highest cooling output you can buy. With an airflow so strong, it's a sure bet for ducted systems. The Mach 15[™] is equipped with a 1/3 hp fan motor, the largest used in an RV A/C, delivering cool air at an incredible 320 CFM (cubic feet per minute). And the Mach 15[™] features the same streamlined

shape that enhances the airflow and cooling efficiency of every model in the line of Coleman®-Mach® RV air conditioners. Allcopper tubing & gas-flux brazed joints ensure long life product dependability. Large evaporator & condenser coils with raised



lance fins enhance the system's ability to dissipate heat. A/C shroud includes condenser coil protection. Optional heater assembly can be added to provide 5,600 BTUH of heat.

MACH 15 AIR CONDITIONER COMPONENTS



SPECIFICATIONS	MACH 15 48204
Cooling Capacity (Nominal BTUH)	15,000
Locked Rotor Cooling Amps	63.0
Running Watts/Cooling (1)	1,650
Running Watts/Cooling (2)	1,900
Running Watts/Heating (3)	1,800
Electrical Rating	115V 60HZ 1 Phase
Delivered BTU Heating Output*	5,600
Approximate Full-Load Amps:	
Cooling	15.3
Heating	16.0*
Evaporator Air Delivery CFM	320 CFM-High Speed
Unit Weight (lbs)**	79.5
Dimensions (Exterior Shroud)	13.8" H x 26.1" W x 38" L
* Optional Heater Assembly. **Installed weig option. (1) Cooling A.R.I. Standard Condionin DB Outdoor at 115VAC. (2) Cooling A.R.I. Sta WB Indoor, 115° F. DB Outdoor at 103.5VAC.	g 80° F. DB/67° F. WB Indoor, 95° F. ndard Conditioning 95° F. DB/71° F.

Order #	Mfr. #	Description		
STEP 1: Choose one Upper Unit, required for all configurations				
63140	#48204C966	Upper Unit Only, Arctic White $igstarrow$		
61372	#48254C969	<u>NEW!</u> Upper Unit Only, Black		
STEP 2: On	STEP 2: One Air Distribution Box (ADB) required for NON-DUCTED ceiling configurations only			
61365	#9330F715	<u>NEW!</u> Cool/Heat-Ready, Free Delivery Ceiling Assembly, White		
<u>OR</u> —STEP	2: for NON-DUCT	ED ceiling configuration with wall thermostat (plenum + thermostat + either control package required)		
61362	#9330F4552	<u>NEW!</u> Free Delivery Plenum for Wall Thermostat, White		
61357	#7330F3361	Thermostat, Analog, Cool-Only, 12 Volt Wall-Mount, White (Refer to page 16 for more details)		
60277	#7330G3351	Thermostat, Analog, Heat/Cool, 12 Volt Wall-Mount, White (Refer to page 16 for more details)		
65346	#8330-752	Cool-Only Control Package		
61359	#9330C755	<u>NEW!</u> Heat-Ready AC Control Kit		
<u>OR</u> —STEP	OR—STEP 2: One Air Distribution Box (ADB) for LATERAL DUCTED configurations only			
63130	#8330A733	Cool-Only Ceiling Assembly, Lateral Ducted, without Thermostat, White		
61360	#8330D735	<u>NEW!</u> Heat Ready Ceiling Assembly, Lateral Ducted, without Thermostat, White		
61357	#7330F3361	Thermostat, Analog, Cool-Only, 12 Volt Wall-Mount, White (Refer to page 16 for more details)		
60277	#7330G3351	Thermostat, Analog, Heat/Cool, 12 Volt Wall-Mount, White (Refer to page 16 for more details)		
64444	#8330-763	MCD (Manual Control Ducted) ADB, Cool-Only, White (no thermostat required)		
61359				
	2: One Air Distril	bution Box (ADB) for DUCTED PARK MODELS only		
63126	#8330A743	Cool Only ADB, 24-V, w/o Thermostat		
64680	#7330B3441	Thermostat, Standard 24-V		
STEP 3: Op	otions for Mach 1	5 Air Conditioner		
67306	#9233A4551	Electric Heat Kit for Heat-Ready Ceiling Assemblies (Not for Mach 8)		
65348	#9330B6151	Add-On Heat Strip for Non-Ducted Cool only 9330X713 Series		
60775	#8330B6301	30B6301 Chillgrille Plenum, no control package, to duct supply air towards the front and rear of coach (See page 15)		
60403	#7330A4101	Solar Pal Charger, 5 Watts (See page 1)		
66567	#6703-3302	Replacement Filter for Non-Ducted 7330/8330 Series		
65354	#9330-3151	Replacement Filter for Non-Ducted 9330Series		
60962	#6798A3761	Replacement Filter for Ducted Models		
65490	#6798-3751	Replacement Filter, 16" x 16" (Ducted Ceiling used on most Fleetwood Units)		

Descriptio

COAST EXCLUSIVE BRANDS: $COLEMAN^{\textcircled{B}}$ -MACH $^{\textcircled{B}}$



Coleman®-Mach® 48203 SERIES

MACH 3 PLUS RV AIR CONDITIONER

Now charged with (eco-friendly) R-410A. America's over-the-road bestseller. As the second most powerful air conditioner in the Coleman®-Mach® line, the Mach 3 PLUS™ is one of the best RV air conditioning values available. The Mach 3 PLUS™ features a large evaporator and condenser coils with raised

lance fins to help dissipate heat. 13,500 nominal BTUH cooling capacity; delivers 320 CFM (cubic feet per minute) airflow. Add the optional Heater Assembly and you'll have 5,600 BTUHs of heat for cooler outings. You can count on the Mach 3 PLUS™ for reliability too. All-copper tub-



ing and gas-flux brazed joints ensure durability and long life for your RV air conditioner. A/C shroud includes condenser coil protection.

Share a	

SPECIFICATIONS	MACH 3+ 48203
Cooling Capacity (Nominal BTUH)	13,500
Locked Rotor Cooling Amps	63.0
Running Watts/Cooling (1)	1,650
Running Watts/Cooling (2)	1,900
Running Watts/Heating (3)	1,800
Electrical Rating	115V 60HZ 1 Phase
Delivered BTU Heating Output*	5,600
Approximate Full-Load Amps:	
Cooling	15.3
Heating	16.0*
Evaporator Air Delivery CFM	320 CFM-High Speed
Unit Weight (lbs)**	79.5
Dimensions (Exterior Shroud)	13.8" H x 26.1" W x 38" L
* Optional Heater Assembly. **Installed weig option. (1) Cooling A.R.I. Standard Condionin DB Outdoor at 115VAC. (2) Cooling A.R.I. Sta WB Indoor, 115° F. DB Outdoor at 103.5VAC.	g 80° F. DB/67° F. WB Indoor, 95° F. ndard Conditioning 95° F. DB/71° F.

MACH 3+ AIR CONDITIONER COMPONENTS

Order #	Mfr. #	Description
STEP 1: Ch	oose one Upper	Unit, required for all configurations
63134	#48203C966	Upper Unit Only, Arctic White $igstarrow$
61370	#48203A879	<u>NEW!</u> Upper Unit Only, Black
STEP 2: On	e Air Distributio	n Box (ADB) required for NON-DUCTED ceiling configurations only
61365	#9330F715	NEW! Cool/Heat-Ready, Free Delivery Ceiling Assembly, White
<u>OR</u> -STEP	2: for NON-DUC	ED ceiling configuration with wall thermostat (plenum + thermostat + either control package required)
61362	#9330F4552	NEW! Free Delivery Plenum for Wall Thermostat, White
61357	#7330F3361	Thermostat, Analog, Cool-Only, 12 Volt Wall-Mount, White (Refer to page 16 for more details)
60277	#7330G3351	Thermostat, Analog, Heat/Cool, 12 Volt Wall-Mount, White (Refer to page 16 for more details)
65346	#8330-752	Cool-Only Control Package
61359	#9330C755	<u>NEW!</u> Heat-Ready AC Control Kit
OR-STEP	2: One Air Distri	bution Box (ADB) for LATERAL DUCTED configurations only
63130	#8330A733	Cool-Only Ceiling Assembly, Lateral Ducted, without Thermostat, White
61360	#8330D735	NEW! Heat Ready Ceiling Assembly, Lateral Ducted, without Thermostat, White
61357	#7330F3361	Thermostat, Analog, Cool-Only, 12 Volt Wall-Mount, White (Refer to page 16 for more details)
60277	#7330G3351	Thermostat, Analog, Heat/Cool, 12 Volt Wall-Mount, White (Refer to page 16 for more details)
64444	#8330-763	MCD (Manual Control Ducted) ADB, Cool-Only, White (no thermostat required)
61359	#9330C755	NEW! Heat-Ready AC Control Kit
OR-STEP	2: One Air Distri	bution Box (ADB) for DUCTED PARK MODELS only
63126	#8330A743	Cool Only ADB, 24-V, w/o Thermostat
64680	#7330B3441	Thermostat, Standard 24-V
STEP 3: Op	tions for Mach 3	+ Air Conditioner
67306	#9233A4551	Electric Heat Kit for Heat-Ready Ceiling Assemblies (Not for Mach 8)
65348	#9330B6151	Add-On Heat Strip for Non-Ducted Cool only 9330X713 Series
60775	#8330B6301	Chillgrille Plenum, no control package, to duct supply air towards the front and rear of coach (See page 15)
61388	#8330B633	Chillgrille Plenum, Cool Only, to duct supply air towards sides of coach (See page 15)
60403	#7330A4101	Solar Pal Charger, 5 Watts (See page 1)
66567	#6703-3302	Replacement Filter for Non-Ducted 7330/8330 Series
65354	#9330-3151	Replacement Filter for Non-Ducted 9330Series
60962	#6798A3761	Replacement Filter for Ducted Models
65490	#6798-3751	Replacement Filter, 16" x 16" (Ducted Ceiling used on most Fleetwood Units)



Coleman[®]-Mach[®] 48207 Series

MACH I POWER SAVER RV AIR CONDITIONER

Now charged with (eco-friendly) R-410A. If a little less power will do just fine, consider the Mach I Power Saver. With a compressor rating of 11,000 nominal BTUH, it works well with smaller generators because of its lower amp draw.



SPECIFICATIONS	MACH I POWER SAVER 48207
Cooling Capacity (Nominal BTUH)	11,000
Locked Rotor Cooling Amps	45.6
Running Watts/Cooling (1)	1,080
Running Watts/Cooling (2)	1,340
Running Watts/Heating (3)	1,750
Electrical Rating	115V 60HZ 1 Phase
Delivered BTU Heating Output*	5,600
Approximate Full-Load Amps: Cooling	9.9
Heating	15.6*
Evaporator Air Delivery CFM	320 CFM-High Speed
Unit Weight (Ibs)**	83.5
Dimensions (Exterior Shroud)	13.8" H x 26.1" W x 38" L
* Optional Heater Assembly. **Installed weig option. (1) Cooling A.R.I. Standard Condionin 95° F. DB Outdoor at 115VAC. (2) Cooling A.R. WB Indoor, 120° F. DB Outdoor at 103.5VAC.	g 80° F. DB/67° F. WB Indoor,

MACH 1 POWER SAVER AIR CONDITIONER COMPONENTS

Order #	Mfr. #	Description
STEP 1: Ch	oose one Upper	Unit, required for all configurations
63151	#48207C876	Upper Unit Only, Arctic White $igstarrow$
STEP 2: One Air Distribution Box (ADB) required for NON-DUCTED ceiling configurations only		
61365	#9330F715	NEW! Cool/Heat-Ready, Free Delivery Ceiling Assembly, White
OR-STEP	2: for NON-DUCT	ED ceiling configuration with wall thermostat (plenum + thermostat + either control package required)
61362	#9330F4552	NEW! Free Delivery Plenum for Wall Thermostat, White
61357	#7330F3361	Thermostat, Analog, Cool-Only, 12 Volt Wall-Mount, White (Refer to page 16 for more details)
60277	#7330G3351	Thermostat, Analog, Heat/Cool, 12 Volt Wall-Mount, White (Refer to page 16 for more details)
65346	#8330-752	Cool-Only Control Package
61359	#9330C755	<u>NEW!</u> Heat-Ready AC Control Kit
<u>OR</u> -STEP	2: One Air Distril	bution Box (ADB) for LATERAL DUCTED configurations only
63130	#8330A733	Cool-Only Ceiling Assembly, Lateral Ducted, without Thermostat, White
61360	#8330D735	NEW! Heat Ready Ceiling Assembly, Lateral Ducted, without Thermostat, White
61357	#7330F3361	Thermostat, Analog, Cool-Only, 12 Volt Wall-Mount, White (Refer to page 16 for more details)
60277	#7330G3351	Thermostat, Analog, Heat/Cool, 12 Volt Wall-Mount, White (Refer to page 16 for more details)
64444	#8330-763	MCD (Manual Control Ducted) ADB, Cool-Only, White (no thermostat required)
61359	#9330C755	<u>NEW!</u> Heat-Ready AC Control Kit
<u>OR</u> -STEP	2: One Air Distril	bution Box (ADB) for DUCTED PARK MODELS only
63126	#8330A743	Cool Only ADB, 24-V, w/o Thermostat
64680	#7330B3441	Thermostat, Standard 24-V
STEP 3: Op	tions for Mach 1	Power Saver Air Conditioner
67306	#9233A4551	Electric Heat Kit for Heat-Ready Ceiling Assemblies (Not for Mach 8)
65348	#9330B6151	Add-On Heat Strip for Non-Ducted Cool only 9330X713 Series
60775	#8330B6301	Chillgrille Plenum, no control package, to duct supply air towards the front and rear of coach (See page 15)
61388	#8330B633	Chillgrille Plenum, Cool Only, to duct supply air towards sides of coach (See page 15)
60403	#7330A4101	Solar Pal Charger, 5 Watts (See page 1)
66567	#6703-3302	Replacement Filter for Non-Ducted 7330/8330 Series
65354	#9330-3151	Replacement Filter for Non-Ducted 9330Series
60962	#6798A3761	Replacement Filter for Ducted Models
65490	#6798-3751	Replacement Filter, 16" x 16" (Ducted Ceiling used on most Fleetwood Units)



Coleman[®]-Mach[®] 48208 Series

MACH III POWER SAVER 100% Cool—27% Less Power!

Now charged with (eco-friendly) R-410A. Uses less power, so there's more electricity for your other appliances. But here's the real shocker: it actually delivers more cooling than a standard 13,500 BTUH air conditioner. Even starts in severe desert conditions, when many other RV A/Cs won't.



SPECIFICATIONS	MACH III POWER SAVER 48208	
Cooling Capacity (Nominal BTUH)	13,500	
Locked Rotor Cooling Amps	58.4	
Running Watts/Cooling (1)	1,190	
Running Watts/Cooling (2)	1,440	
Running Watts/Heating (3)	1,750	
Electrical Rating	115V 60HZ 1 Phase	
Delivered BTU Heating Output*	5,600	
Approximate Full-Load Amps: Cooling	11.2	
Heating	15.6*	
Evaporator Air Delivery CFM	320 CFM-High Speed	
Unit Weight (lbs)**	83.5	
Dimensions (Exterior Shroud)	13.8" H x 26.1" W x 38" L	
* Optional Heater Assembly. **Installed weight will varry with Ceiling Package option. (1) Cooling A.R.I. Standard Condioning 80° F. DB/67° F. WB Indoor, 95 DB Outdoor at 115VAC. (2) Cooling A.R.I. Standard Conditioning 95° F. DB/71° WB Indoor, 115° F. DB Outdoor at 103.5VAC. (3) 47° F. Outdoor Temperature.		

MACH III POWER SAVER AIR CONDITIONER COMPONENTS

Order #	Mfr. #	Description		
STEP 1: Ch	oose one Upper	Unit, required for all configurations		
63152	#48208C876	Upper Unit Only, Arctic White $igstarrow$		
61371	#48208C879	NEW! Upper Unit Only, Black		
STEP 2: On	e Air Distributio	n Box (ADB) required for NON-DUCTED ceiling configurations only		
61365	#9330F715	<u>NEW!</u> Cool/Heat-Ready, Free Delivery Ceiling Assembly, White		
OR-STEP	2: for NON-DUCT	ED ceiling configuration with wall thermostat (plenum + thermostat + either control package required)		
61362	#9330F4552	<u>NEW!</u> Free Delivery Plenum for Wall Thermostat, White		
61357	#7330F3361	Thermostat, Analog, Cool-Only, 12 Volt Wall-Mount, White (Refer to page 16 for more details)		
60277	#7330G3351	Thermostat, Analog, Heat/Cool, 12 Volt Wall-Mount, White (Refer to page 16 for more details)		
65346	#8330-752	Cool-Only Control Package		
61359	#9330C755	<u>NEW!</u> Heat-Ready AC Control Kit		
OR-STEP	OR—STEP 2: One Air Distribution Box (ADB) for LATERAL DUCTED configurations only			
63130	#8330A733	Cool-Only Ceiling Assembly, Lateral Ducted, without Thermostat, White		
61360	#8330D735	NEW! Heat Ready Ceiling Assembly, Lateral Ducted, without Thermostat, White		
61357	#7330F3361	Thermostat, Analog, Cool-Only, 12 Volt Wall-Mount, White (Refer to page 16 for more details)		
60277	#7330G3351	Thermostat, Analog, Heat/Cool, 12 Volt Wall-Mount, White (Refer to page 16 for more details)		
64444	#8330-763	MCD (Manual Control Ducted) ADB, Cool-Only, White (no thermostat required)		
61359	#9330C755	<u>NEW!</u> Heat-Ready AC Control Kit		
OR-STEP	2: One Air Distril	bution Box (ADB) for DUCTED PARK MODELS only		
63126	#8330A743	Cool Only ADB, 24-V, w/o Thermostat		
64680	#7330B3441	Thermostat, Standard 24-V		
STEP 3: Op	tions for Mach II	I Power Saver Air Conditioner		
67306	#9233A4551	Electric Heat Kit for Heat-Ready Ceiling Assemblies (Not for Mach 8)		
65348	#9330B6151	Add-On Heat Strip for Non-Ducted Cool only 9330X713 Series		
60775	#8330B6301	Chillgrille Plenum, no control package, to duct supply air towards the front and rear of coach (See page 15)		
61388	#8330B633	Chillgrille Plenum, Cool Only, to duct supply air towards sides of coach (See page 15)		
60403	#7330A4101	Solar Pal Charger, 5 Watts (See page 1)		
66567	#6703-3302	Replacement Filter for Non-Ducted 7330/8330 Series		
65354	#9330-3151	Replacement Filter for Non-Ducted 9330Series		
60962	#6798A3761	Replacement Filter for Ducted Models		
65490	#6798-3751	Replacement Filter, 16" x 16" (Ducted Ceiling used on most Fleetwood Units)		

COAST EXCLUSIVE BRANDS: $COLEMAN^{\mathbb{R}}$ -MACH $^{\mathbb{R}}$



Coleman®-Mach® POLAR MACH Series

HIGH PERFORMANCE, LOW PROFILE POLAR MACH RV AIR CONDITIONER

Now charged with (eco-friendly) R-410A. The low profile air conditioner series that utilizes the latest air conditioning technology. Environmental chamber testing has documented the Polar Series offers the best cooling capacity versus power consumption performance ever supplied to the RV industry. Aerodynamically styled air conditioner shrouds include weather resistant condenser coil protection. Heat transfer to the vehicle exterior has been dramatically accelerated by the vertically mounted motor and 17" oversized fan blade. More Cooling-Less Power! The quiet horizontal rotary compressor is the heart of the Polar's refrigeration system. Refrigeration circuit tubing has been rifled and cross-hatched internally to create turbulence in the refri-gerant, improving the system's ability to dissipate heat. Electrical compressor starting components are standard equipment. At 1/3 hp, the motor is the most powerful in the RV industry and features a fan canopy to protect against damage from the elements. High-density polyethylene condensate water collection pan prevents corrosion problems. Durable molded polycarbonate fan guard has been impact tested to 40° below zero for reliability.

A—Large 17" fan moves more air over the oversized coil. **B**—Hail guard shroud protects the coil. **C**—Low profile for better aerodynamics.

POLAR MACH AIR CONDITIONER COMPONENTS

		c
SPECIFICATIONS	13.5K units	15K units
Cooling Capacity (Nominal BTUH)	13,500	15,000
Locked Rotor Cooling Amps	6	3
Running Watts/Cooling (1)	1,650	1,650
Running Watts/Cooling (2)	1,960	2,050
Running Watts/Heating (3)	1,8	00
Electrical Rating	115V 60H	Z 1 Phase
Delivered BTU Heating Output*	5,6	00
Approximate Full-Load Amps: Cooling	15.5	15.9
Heating	16.0	16.4
Evaporator Air Delivery CFM	320 CFM	310 CFM
Unit Weight (lbs)**	95	.0
Dimensions (Exterior Shroud)	10.63" H x 30.	.25" W x 44" L
* Optional Heater Assembly. **Installed weigl (1) Cooling A.R.I. Standard Condioning 80° F. at 115VAC. (2) Cooling A.R.I. Standard Condii F. DB Outdoor at 103.5VAC. (3) 47° F. Outdoo	DB/67° F. WB Indoor tioning 95° F. DB/71°	ing Package option. ; 95° F. DB Outdoor F. WB Indoor, 115°

A

Order #	Mfr. #	Description	
STEP 1: Cho	oose one Upper	Unit, required for all configurations	
65379	#49203A876	13,500 BTUH Upper Unit Only, Arctic White $igstarrow$	
61380	#49203A879	NEW! 13,500 BTUH Upper Unit Only, Black	
61382	#49223A879	NEW! 13,500 BTUH Upper Unit Only, Condensor Pump, Black	
60087	#49204A876	15,000 BTUH Upper Unit Only, White $igstarrow$	
61381	#49204A879	NEW! 15,000 BTUH Upper Unit Only, Black	
61383	#49224A879	NEW! 15,000 BTUH Upper Unit Only, Condensor Pump, Black	
STEP 2: On		n Box (ADB) required for NON-DUCTED ceiling configurations only	
61365	#9330F715	NEW! Cool/Heat-Ready, Free Delivery Ceiling Assembly, White	
OR-STEP 2	2: for NON-DUCT	FED ceiling configuration with wall thermostat (plenum + thermostat + either control package re	quired)
61362	#9330F4552	<u>NEW!</u> Free Delivery Plenum for Wall Thermostat, White	
61357	#7330F3361	Thermostat, Analog, Cool-Only, 12 Volt Wall-Mount, White (Refer to page 16 for more details)	
60277	#7330G3351	Thermostat, Analog, Heat/Cool, 12 Volt Wall-Mount, White (Refer to page 16 for more details)	
65346	#8330-752	Cool-Only Control Package	
61359	#9330C755	NEW! Heat-Ready AC Control Kit	
OR-STEP 2	2: One Air Distri	bution Box (ADB) for LATERAL DUCTED configurations only	
63130	#8330A733	Cool-Only Ceiling Assembly, Lateral Ducted, without Thermostat, White	
61360	#8330D735	<u>NEW!</u> Heat Ready Ceiling Assembly, Lateral Ducted, without Thermostat, White	
61357	#7330F3361	Thermostat, Analog, Cool-Only, 12 Volt Wall-Mount, White (Refer to page 16 for more details)	
60277	#7330G3351	Thermostat, Analog, Heat/Cool, 12 Volt Wall-Mount, White (Refer to page 16 for more details)	
64444	#8330-763	MCD (Manual Control Ducted) ADB, Cool-Only, White (no thermostat required)	
61359	#9330C755	NEW! Heat-Ready AC Control Kit	
OR-STEP 2	2: One Air Distri	bution Box (ADB) for DUCTED PARK MODELS only	
63126	#8330A743	Cool Only ADB, 24-V, w/o Thermostat	
64680	#7330B3441	Thermostat, Standard 24-V	
STEP 3: Opt	tions for Polar M	lach Air Conditioner	
67306	#9233A4551	Electric Heat Kit for Heat-Ready Ceiling Assemblies (Not for Mach 8)	
65348	#9330B6151	Add-On Heat Strip for Non-Ducted Cool only 9330X713 Series	
60774	#9203-5291	Shroud for C/D Models, Black	
69235	#9203-5261	Replacement Shroud for C/D Models, White	
60775	#8330B6301	Chillgrille Plenum, no control package, to duct supply air towards the front and rear of coach (See page 15)	
61388	#8330B633	Chillgrille Plenum, Cool Only, to duct supply air towards sides of coach (See page 15)	
65354	#9330-3151	Replacement Filter for Non-Ducted 9330Series	
60962	#6798A3761	Replacement Filter for Ducted Models	




Coleman®-Mach® Polar Mach 49201 Series

LOW PROFILE POLAR CUB RV AIR CONDITIONER

Now charged with (eco-friendly) R-410A. The low profile air conditioner series that utilizes the latest air conditioning technology. Environmental chamber testing has documented the Polar Series offers the best cooling capacity versus power consumption performance ever supplied to the RV industry. Aerodynamically styled air conditioner shrouds include weather resistant condenser coil protection. Heat transfer to the vehicle exterior has been dramatically accelerated by the vertically mounted motor and 17" oversized fan blade. **More Cooling—Less Power!** The quiet horizontal rotary compressor is the heart of the Polar's refrigeration system. Refrigeration circuit tubing has been rifled and cross-hatched internally to create turbulence in the refrigerant, improving the system's ability to dissipate heat. Electrical compressor starting components are standard equipment. At 1/3 hp, the motor is the most powerful in the RV industry and features a fan canopy to protect against damage from the elements. High-density polyethylene condensate water collection pan prevents corrosion problems. Durable molded polycar-bonate fan guard has been impact tested to 40° below zero for reliability.

A—Large 17" fan moves more air over the oversized coil. **B**—Hail guard shroud protects the coil. **C**—Low profile for better aerodynamics.



SPECIFICATIONS	POLAR CUB 49201
Cooling Capacity (Nominal BTUH)	9,200
Locked Rotor Cooling Amps	58.4
Running Watts/Cooling (1)	1,225
Running Watts/Cooling (2)	1,450
Running Watts/Heating (3)	1,750
Electrical Rating	115V 60HZ 1 Phase
Delivered BTU Heating Output*	5,600
Approximate Full-Load Amps: Cooling	11.5
Heating	13.75*
Evaporator Air Delivery CFM	200 CFM-High Speed
Unit Weight (lbs)**	89.5
Dimensions (Exterior Shroud)	10.63" x 30.25" x 44"
* Optional Heater Assembly. **Installed weig option. (1) Cooling A.R.I. Standard Condionin F. DB Outdoor at 115VAC. (2) Cooling A.R.I. S F. WB Indoor, 115° F. DB Outdoor at 103.5VA	tandard Conditioning 95° F. DB/71°

POLAR CUB AIR CONDITIONER COMPONENTS

Order #	Mfr. #	Description
STEP 1: Ch	oose one Upper	Unit, required for all configurations
65381	#49201A876	9,200 BTUH Upper Unit Only, Arctic White 🔶
STEP 2: On	e Air Distributio	n Box (ADB) required for NON-DUCTED ceiling configurations only
61365	#9330F715	NEW! Cool/Heat-Ready, Free Delivery Ceiling Assembly, White
OR-STEP	2: for NON-DUC	TED ceiling configuration with wall thermostat (plenum + thermostat + either control package required)
61362	#9330F4552	<u>NEW!</u> Free Delivery Plenum for Wall Thermostat, White
61357	#7330F3361	Thermostat, Analog, Cool-Only, 12 Volt Wall-Mount, White (Refer to page 16 for more details)
60277	#7330G3351	Thermostat, Analog, Heat/Cool, 12 Volt Wall-Mount, White (Refer to page 16 for more details)
65346	#8330-752	Cool-Only Control Package
61359	#9330C755	<u>NEW!</u> Heat-Ready AC Control Kit
OR-STEP	2: One Air Distri	bution Box (ADB) for LATERAL DUCTED configurations only
63130	#8330A733	Cool-Only Ceiling Assembly, Lateral Ducted, without Thermostat, White
61360	#8330D735	NEW! Heat Ready Ceiling Assembly, Lateral Ducted, without Thermostat, White
61357	#7330F3361	Thermostat, Analog, Cool-Only, 12 Volt Wall-Mount, White (Refer to page 16 for more details)
60277	#7330G3351	Thermostat, Analog, Heat/Cool, 12 Volt Wall-Mount, White (Refer to page 16 for more details)
64444	#8330-763	MCD (Manual Control Ducted) ADB, Cool-Only, White (no thermostat required)
61359	#9330C755	NEW! Heat-Ready AC Control Kit
OR-STEP	2: One Air Distri	bution Box (ADB) for DUCTED PARK MODELS only
63126	#8330A743	Cool Only ADB, 24-V, w/o Thermostat
64680	#7330B3441	Thermostat, Standard 24-V
STEP 3: Op	tions for Mach II	I Power Saver Air Conditioner
67306	#9233A4551	Electric Heat Kit for Heat-Ready Ceiling Assemblies (Not for Mach 8)
65348	#9330B6151	Add-On Heat Strip for Non-Ducted Cool only 9330X713 Series
60774	#9203-5291	Shroud for C/D Models, Black
69235	#9203-5261	Replacement Shroud for C/D Models, White
60775	#8330B6301	Chillgrille Plenum, no control package, to duct supply air towards the front and rear of coach (See page 15)
61388	#8330B633	Chillgrille Plenum, Cool Only, to duct supply air towards sides of coach (See page 15)
65354	#9330-3151	Replacement Filter for Non-Ducted 9330Series
60962	#6798A3761	Replacement Filter for Ducted Models

COAST EXCLUSIVE BRANDS: $COLEMAN^{\textcircled{R}}$ -MACH $^{\textcircled{R}}$



Coleman[®]-Mach[®]49004 Series

HIGH PERFORMANCE, LOW PROFILE POLAR MACH HEAT PUMP RV AIR CONDITIONER

Now charged with (eco-friendly) R-410A. With the Coleman®-Mach® Polar Mach™ RV Heat Pump, you get a high-performance air conditioner and an economical, electric source of heat in one sleek package. When it cools, the Polar Series offers the best cooling capacity versus power consumption we have ever supplied to the recreation vehicle industry, according to environmental chamber testing. Heat transfer to the vehicle exterior has been dramatically accelerated by our vertically mounted motor and 17" oversized fan blade, while an optional condensate pump will remove 100% of the condensation in the cool mode operation. When a chill is in the air, a special reversing valve enables the cooling system to convert to a heating system. In fact, the Polar Mach™ heat pump provides 30% more heating capacity—at half the power consumption—compared to a conventional electric heat element-only system.

A—Large 17" fan moves more air over the oversized coil. **B**—Hail guard shroud protects the coil. **C**—Low profile for better aerodynamics.



SPECIFICATIONS	POLAR MACH™ 15K Heat Pump	POLAR MACH™ 13.5K Heat Pump
Cooling Capacity (Nominal BTUH)	15,000	13,500
Locked Rotor Cooling Amps	63	63
Running Watts/Cooling (1)	1,650	1,660
Running Watts/Cooling (2)	1,950	1,900
Running Watts/Heating (3)	1,800	1,800
Electrical Rating	115V 60H	Z 1 Phase
Delivered BTU Heating Output*	5,6	000
Approximate Full-Load Amps: Cooling	15.9	15.6
Heating*	16.4	16.4
Evaporator Air Delivery CFM	310 CFM-H	ligh Speed
Unit Weight (Ibs)**	100	99
Dimensions (Exterior Shroud)	10.63" H x 30	.25" W x 44" L
* Optional Heater Assembly. **Installed weig (from 3.5 to 12.5 lbs). (1) Cooling A.R.I. Sta. Indoor, 95° F. DB Outdoor at 115VAC. (2) Coo DB/72° F. WB Indoor, 120° F. DB Outdoor at of operation	ndard Condioning 80 Ning A.R.I. Standard (° F. DB/67° F. WB Conditioning 100° F.

POLAR MACH HEAT PUMP AIR CONDITIONER COMPONENTS

Order #	Mfr. #	Description	
STEP 1: Ch	oose one Upper	Unit, required for all configurations	
61376	#49003A879	13,500 BTUH Upper Unit Only, Black	•
61378	#49023A879	NEW! 13,500 BTUH Upper Unit Only, Condensor Pump, Black	•
61377	#49004A879	15,000 BTUH Upper Unit Only, Black	•
69249	#49024A876	15,000 BTUH Upper Unit Only, Condensor Pump, Arctic White	•
61379	#49024A879	15,000 BTUH Upper Unit Only, Condensor Pump, Black	•
STEP 2: On	e Air Distributio	n Box (ADB) required for NON-DUCTED ceiling configurations only	
61350	#9530G715	NEW! Heat-Ready Ceilling Assembly, Free Delivery, White	
<u>OR</u> -STEP	2: Both required	for LATERAL DUCTED configurations only	
61351	#8530D735	NEW! Heat Ready Ceiling Assembly, Lateral Ducted, White	
65659	#8530A3451	Thermostat for Heat Pump (Refer to page 16 for more details)	
STEP 3: Op	tions for Mach II	I Power Saver Air Conditioner	
67306	#9233A4551	Electric Heat Kit for Heat-Ready Ceiling Assemblies (Not for Mach 8)	
60774	#9203-5291	Shroud for C/D Models, Black	
69235	#9203-5261	Replacement Shroud for C/D Models, White	
60775	#8330B6301	Chillgrille Plenum, no control package, to duct supply air towards the front and rear of coach (See page 15)	
65354	#9330-3151	Replacement Filter for Non-Ducted 9330Series	
60962	#6798A3761	Replacement Filter for Ducted Models	



DUCING

- LOWEST profile in the Industry... standing short at 8 inches tall. Lower profile means LESS DRAG and improved fuel efficiency.
- Two motors means The MACH 8 DELIVERS the same high BTUs of cooling on both high and low speed operation
- HIGHEST air flow delivery on high speed, and ULTRA QUIET on low speed for night time cooling.
- Industry EXCLUSIVE molded one piece fiberglass base pan provides excellent durability with reduced weight



• Weighing in at 90 lbs, the MACH 8 is the **LIGHTEST** low profile unit made



FOR MORE INFORMATION, please visit RVComfort.com







- Backward compatible with any Coleman Mach air conditioner, and installs easily from the roof for ducted top down mounted systems
- Operates even at desert conditions of 125° F
- Has the LARGEST BTU resistance heater of any RV air conditioner
- Another Quality Coleman Mach air conditioner - 5,000,000 units and counting. All built in our Wichita, KS factory.

MACH 8 RV ROOFTOP AIR CONDITIONERS

• LOWEST PROFILE in the industry, standing short at 8 inches tall. Lower profile means less drag, improved fuel efficiency.

• TWO MOTORS means the Mach 8 delivers the same high BTUs of cooling on both high and low speed operation.

· HIGHEST AIR FLOW delivery on high speed, and ultra quiet on low speed for night time cooling.

 Industry EXCLUSIVE molded one-piece fiberglass base pan provides excellent durability with reduced weight. • Weighing in at 90 lbs., the Mach 8 is the LIGHTEST low profile unit made.

• Backward compatible with any Coleman Mach air conditioner, and installs easily

from the roof for ducted top down mounted systems. • Operates even at desert conditions of 125 degrees F.

• Has the LARGEST BTU resistance heater of any RV air conditioner.

MACH 8 Specifications	13,500 BTU A/C	15,000 BTU A/C
Cooling/Heating Capacity	13,500 BTU	15,000 BTU
Electric Heat Strip Capacity	6,000 BTU	6,000 BTU
Electrical Rating	115 VAC, 60 HZ, 1 Phase	115 VAC, 60 HZ, 1 Phase
Cooling AMPs:		
Compressor	12.1	12.7
Indoor Motor High / Low	1.3 / 0.7	1.3 / 0.7
Outdoor Motor	1.9	1.9
Total @ High / Low Speed	15.3 / 14.7	15.9 / 15.3
Running Watts @ A.R.I. Standard	1599	1483
Running Watts @ Desert Condition	1913	1811
Running Watts-Electric Heat Strip	1748	1748
Compressor Locked Rotor Amps	63	63
Refrigerant Charge - R-410A	14.0 oz.	20.0 oz.
Evaporator Air Delivery (CFM)	300 - Hig	gh Speed
Weight	90 lbs.	92 lbs.
Dimensions, Exterior Shroud: 8.25" H x W x 20.1" L.	28.40" W x 41.10" L; Interio	or Shroud: 2.2" D x 19.9"



Another Quality Coleman Mach air conditioner; 5.000.000 units and counting,

MACH 8 COMPONENTS

Order #	Mfr. #	Description	
		Unit, required for all configurations	
62592	#47203-876	<u>NEW!</u> 13,500 Mach 8 White	•
62595	#47203-879	<u>NEW!</u> 13,500 Mach 8 Black	•
62596	#47204-876	<u>NEW!</u> 15,000 Mach 8 White	•
62613	#47204-879	<u>NEW!</u> 15,000 Mach 8 Black	•
62614	#47223-879	<u>NEW!</u> 13,500 Mach 8, Condensor Pump, Black	•
62615	#47224-879	<u>NEW!</u> 15,000 Mach 8, Condensor Pump, Black	•
STEP 2: On		n Box (ADB) required for NON-DUCTED ceiling configurations only	
61365	#9330F715	NEW! Cool/Heat-Ready, Free Delivery Ceiling Assembly, White	
OR-STEP	2: for NON-DUC	FED ceiling configuration with wall thermostat (plenum + thermostat + either control packa	ige required)
61362	#9330F4552	<u>NEW!</u> Free Delivery Plenum for Wall Thermostat, White	
61357	#7330F3361	Thermostat, Analog, Cool-Only, 12 Volt Wall-Mount, White (Refer to page 16 for more details)	
60277	#7330G3351	Thermostat, Analog, Heat/Cool, 12 Volt Wall-Mount, White (Refer to page 16 for more details)	
65346	#8330-752	Cool-Only Control Package	
61359	#9330C755	<u>NEW!</u> Heat-Ready AC Control Kit	
	2: One Air Distri	bution Box (ADB) for LATERAL DUCTED configurations only	
63130	#8330A733	Cool-Only Ceiling Assembly, Lateral Ducted, without Thermostat, White	
61360	#8330D735	<u>NEW!</u> Heat Ready Ceiling Assembly, Lateral Ducted, without Thermostat, White	
61357	#7330F3361	Thermostat, Analog, Cool-Only, 12 Volt Wall-Mount, White (Refer to page 16 for more details)	
60277	#7330G3351	Thermostat, Analog, Heat/Cool, 12 Volt Wall-Mount, White (Refer to page 16 for more details)	
64444	#8330-763	MCD (Manual Control Ducted) ADB, Cool-Only, White (no thermostat required)	
61359	#9330C755	<u>NEW!</u> Heat-Ready AC Control Kit	
OR-STEP	2: One Air Distri	bution Box (ADB) for DUCTED PARK MODELS only	
63126	#8330A743	Cool Only ADB, 24-V, w/o Thermostat	
64680	#7330B3441	Thermostat, Standard 24-V	
STEP 3: Op	tions for Mach 8	Air Conditioner	
62763	#47233-4551	NEW! Electric Heat Kit for Mach 8 Heat-Ready Ceiling Assemblies	
63220	#47233-3291	<u>NEW!</u> Replacement Shroud, Black	
63206	#47233-3261	<u>NEW!</u> Replacement Shroud, White	
60775	#8330B6301	Chillgrille Plenum, no control pkg.; ducts supply air towards front and rear of coach (See page 15))
61388	#8330B633	Chillgrille Plenum, Cool Only, to duct supply air towards sides of coach (See page 15)	
60559	#8330A5221	Carrier A/C Control Conv Kit	
60560	#8330-5221	Carrier HP Control Conv Kit	
65354	#9330-3151	Replacement Filter for Non-Ducted 9330Series	
60962	#6798A3761	Replacement Filter for Ducted Models	

Coleman-Mach

HEAT PUMP EFFICIENCY!

• LOWEST PROFILE in the industry, standing short at 8 inches tall. Lower profile means less drag, improved fuel efficiency. • TWO MOTORS means the Mach 8 delivers the same high BTUs of cooling on both high and low speed operation.

• HIGHEST AIR FLOW delivery on high speed, and ultra quiet on low speed for night time cooling. • Industry **EXCLUSIVE** molded one-piece

fiberglass base pan provides excellent durability with reduced weight.

• Weighing in at 93 lbs., the Mach 8 HP is the LIGHTEST low profile heat pump unit made.

 Backward compatible with any Coleman Mach air conditioner, and installs easily from the roof for ducted top down mounted systems.

· Operates even at desert conditions of 125 degrees F.

• Has the LARGEST BTU resistance heater of any RV air conditioner.

Another Quality Coleman Mach air conditioner;

MACH 8 HEAT PUMP RV ROOFTOP AIR CONDITIONERS

MACH 8 Specifications	13,500 BTU Heat Pump	15,000 BTU Heat Pump
Cooling/Heating Capacity	13,500 BTU	15,000 BTU
Electric Heat Strip Capacity	6,000 BTU	6,000 BTU
Electrical Rating	115 VAC, 60 HZ, 1 Phase	115 VAC, 60 HZ, 1 Phase
Cooling AMPs:		
Compressor	12.5	12.7
Indoor Motor High / Low	1.3 / 0.7	1.3 / 0.7
Outdoor Motor	1.9	1.9
Total @ High / Low Speed	15.7 / 15.1	15.9 / 15.3
Running Watts @ A.R.I. Standard	1647	1471
Running Watts @ Desert Condition	1946	1832
Running Watts-Electric Heat Strip	1748	1748
Compressor Locked Rotor Amps	63	63
Refrigerant Charge - R-410A	18.25 oz.	21.0 oz.
Evaporator Air Delivery (CFM)	300 - High Speed	
Weight	93 lbs.	94 lbs.
Dimensions, Exterior Shroud: 8.25" H × W x 20.1" L.	28.40" W x 41.10" L; Interio	or Shroud: 2.2" D x 19.9"



MACH 8 HEAT PUMP COMPONENTS

Order #	Mfr. #	Description	
STEP 1: Ch	oose one Upper	Unit, required for all configurations	
62645	#47003-876	NEW! 13,500 Mach 8 Heat Pump, White	♦
62623	#47003-879	NEW! 13,500 Mach 8 Heat Pump, Black	♦
62628	#47004-879	<u>NEW!</u> 15,000 Mach 8 Heat Pump, Black	♦
62642	#47023-879	Coming Soon! 13,500 Mach 8 Heat Pump with Condensor Pump, Black	♦
62643	#47024-876	NEW! 15,000 Mach 8 Heat Pump with Condensor Pump, White	♦
62644	#47024-879	NEW! 15,000 Mach 8 Heat Pump with Condensor Pump, Black	♦
STEP 2: On	e Air Distributio	n Box (ADB) required for NON-DUCTED ceiling configurations only	
61350	#9530G715	NEW! Heat-Ready Ceilling Assembly, Free Delivery, White	
OR-STEP	2: Both required	for LATERAL DUCTED configurations only	
61351	#8530D735	<u>NEW!</u> Heat Ready Ceiling Assembly, Lateral Ducted, White	
65659	#8530A3451	Thermostat for Heat Pump (Refer to page 16 for more details)	
STEP 3: Op	tions for Mach 8	Heat Pump Air Conditioner	
62763	#47233-4551	NEW! Electric Heat Kit for Mach 8 Heat-Ready Ceiling Assemblies	
63220	#47233-3291	NEW! Replacement Shroud, Black	
63206	#47233-3261	NEW! Replacement Shroud, White	
60775	#8330B6301	Chillgrille Plenum, no control pkg.; ducts supply air towards front and rear of coach (See pg. 347)	
65354	#9330-3151	Replacement Filter for Non-Ducted 9330Series	
60962	#6798A3761	Replacement Filter for Ducted Models	



Cool down with the most powerful air conditioner for recreational park trailers

You'll be amazed by the powerful cooling performance of the Park PAC, with the highest cooling capacity and airflow in the industry. The Park PAC utilizes oversized coils and dual fan motors for quiet and very efficient operation. Installation and service of the Park PAC are a breeze, also. The unit can be coupled directly to the floor ducts, or located on the ground anywhere under or around the trailer. There's even a built-in mounting pad for added convenience. Service panels are conveniently located, for easy access to all components. The Park PAC is designed to meet the needs of today's recreational park trailer industry with:

• Strong 535 CFM airflow, which will be more than adequate, even in demanding applications.

- 13,700 BTUH capacity (delivered).
- Oversized coils for higher efficiency and superior performance in high ambient temperatures.
- An energy Efficient Rating (EER) of
- 9+ ensures cost-efficient cooling.
- Dual fan motors for quiet, efficient operation.
- Flexible cold air discharge which can be
- directed in an upward or outward direction. • Easy installation on built-in mounting pad.

Coleman=Mach COLEMAN[®]-MACH[®]

PARK PAC AIR CONDITIONER



• 115V AC, 60 Hz, 1 phase.

• Cooling full load amps at A.R.I. standard condition: 10.4 amps compressor; 1.9 amps outdoor fan motor, 1.8 amps indoor fan motor, 14.1 amps total.

- 1,540 running watts (standard), 2050 (max.).
- 67.0 compressor locked rotor amps.Easy access to internal components and
- electrical connections. • 36" L x 21" W x 16-1/8" H; 116 lbs. unit weight.

64678 Park PAC #46413-812 ◆<u>1</u> Park PAC Air Conditioner Accessories: 64679 Ducting Connector Kit #6633-6151 <u>1</u> 24 Volt Thermostat: 64680 Standard #7330B3441 1





COLEMAN[®]-MACH[®] TWO TON PLUS CENTRAL AIR CONDITIONER

This powerful air conditioner is out of sight!

The Two Ton PLUS™ Central Air Conditioner. You won't see it on your RV, because this alternative to rooftop air conditioners installs completely out of sight on or underneath the floor of your RV.

You can customize the installation to locate the unit where it works best in your particular RV application, and can also tailor the air distribution system to fit your design requirements. It also contributes to a lower center of gravity, enhancing the overall stability of the vehicle.

The Two Ton PLUS. is unique because it utilizes two compressors in a single, self-contained package. When cooling requirements are moderate, it uses only one compressor. When additional cooling is needed, you get the additional benefit of a second compressor.



Central Heat Pump Flexible installation lets you put

your unit where you want it!

The Two Ton PLUS[™] is unique because it features two 13,500-BTU compressors in a single packaged unit. It automatically cycles on one or both compressors, as required, to meet your air conditioning or heating needs. In the heating mode, the Two Ton PLUS[™] uses electricity to provide heat when temperatures are moderate.

69859 Two Tons PLUS, Central Air Conditioner, With Heat Pump #46515-811 ◆1

69556 <u>NEW!</u> Wall-Mounted Thermostat, Two Stage HP, Digital, Black #6535-3442 <u>1</u>
69861 Lifeline Wiring Harness #6795C4351 <u>1</u>

CARRIER TO COLEMAN-MACH ROOF TOP UNIT ADAPTER KIT

This adapter kit lets you replace a Carrier air conditioner with a Coleman-Mach air conditioner. It is required because the inside grills on the Carrier units were not designed to work with the Coleman unist; these are conversion kits to allow them to work with Coleman.

Model #	Part #	Color
	ACING A CARRIER	00101
ROOF TO	P AIR CONDITIONE	
	Conditioner Cool-On	ly Ducted
	Standard A/C	
68RV14102A	99-00468-00	White
68RV14102A	99-00468-20	Black
Hig	h Capacity A/C	
68RV15102A	99-00468-08	White
68RV15102A	99-00468-28	Black
Lo-Profil	e High Capacity A/C	
68RV15103A	99-00468-10	White
68RV15103A	99-00468-32	Black
Lo-Pro	ofile Standard A/C	
68RV14103A	99-00468-12	White
68RV14103A	99-00468-30	Black
Carrier Ceiling Unit	Cool-Only Ducted	
Remote	e Cool Only Ducted	
68RV0010KA	99-00469-06	White
Remote Co	ool Only Ducted Thic	:k
68RV0010KS	99-00469-35	White
	COLEMAN ADAPTE	
FOR USE WIT	H ANY COLEMAN-	ЛАСН
FOR USE WIT		ЛАСН
FOR USE WIT ROOF TOI 60559	H ANY COLEMAN-I P AIR CONDITIONE 8330-5221	ЛАСН
FOR USE WIT ROOF TOI 60559 IF REPL ROOF	H ANY COLEMAN-I P AIR CONDITIONE 8330-5221 ACING A CARRIER TOP HEAT PUMP	ЛАСН
FOR USE WIT ROOF TOI 60559 IF REPL ROOF Carrier Roof Top He	H ANY COLEMAN-I P AIR CONDITIONE 8330-5221 ACING A CARRIER TOP HEAT PUMP at Pump Ducted	ЛАСН
FOR USE WIT ROOF TOI 60559 IF REPL ROOF Carrier Roof Top He	H ANY COLEMAN-I P AIR CONDITIONE 8330-5221 ACING A CARRIER TOP HEAT PUMP	ЛАСН
FOR USE WIT ROOF TOI 60559 IF REPL ROOF Carrier Roof Top He	H ANY COLEMAN-I P AIR CONDITIONE 8330-5221 ACING A CARRIER TOP HEAT PUMP at Pump Ducted	ЛАСН
FOR USE WIT ROOF TOI 60559 IF REPL ROOF Carrier Roof Top He Stand	H ANY COLEMAN-I P AIR CONDITIONE 8330-5221 ACING A CARRIER TOP HEAT PUMP at Pump Ducted dard H/P Ducted	AACH R
FOR USE WIT ROOF TOI 60559 IF REPL ROOF Carrier Roof Top He Stand 68RV11112A 68RV11112A	H ANY COLEMAN-I P AIR CONDITIONE 8330-5221 ACING A CARRIER TOP HEAT PUMP at Pump Ducted dard H/P Ducted 99-00468-06	White
FOR USE WIT ROOF TOI 60559 IF REPL ROOF Carrier Roof Top He Stand 68RV11112A 68RV11112A 68RV11112A Lo-Pr 68RV14113A	ANY COLEMAN-I PAIR CONDITIONE 8330-5221 ACING A CARRIER TOP HEAT PUMP at Pump Ducted dard H/P Ducted 99-00468-06 99-00468-26	White
FOR USE WIT ROOF TOI 60559 IF REPL ROOF Carrier Roof Top He Stand 68RV11112A 68RV11112A Lo-Pr 68RV14113A 68RV14113A	ANY COLEMAN-I PAIR CONDITIONE 8330-5221 ACING A CARRIER TOP HEAT PUMP at Pump Ducted dard H/P Ducted 99-00468-06 99-00468-26 rofile H/P Ducted 99-00468-13 99-00468-33	White Black
FOR USE WIT ROOF TOI 60559 IF REPL ROOF Carrier Roof Top He Stand 68RV11112A 68RV11112A 68RV11112A Lo-Pr 68RV14113A	ANY COLEMAN-I PAIR CONDITIONE 8330-5221 ACING A CARRIER TOP HEAT PUMP at Pump Ducted dard H/P Ducted 99-00468-06 99-00468-26 rofile H/P Ducted 99-00468-13 99-00468-33	White Black White
FOR USE WIT ROOF TOI 60559 IF REPL ROOF Carrier Roof Top He Stand 68RV11112A 68RV11112A 68RV11112A Lo-Pr 68RV14113A 68RV14113A Carrier Ceiling Unit	ANY COLEMAN-I PAIR CONDITIONE 8330-5221 ACING A CARRIER TOP HEAT PUMP at Pump Ducted dard H/P Ducted 99-00468-06 99-00468-26 rofile H/P Ducted 99-00468-13 99-00468-33	White Black White
FOR USE WIT ROOF TOI 60559 IF REPL ROOF Carrier Roof Top He Stand 68RV11112A 68RV11112A 68RV11112A 68RV14113A 68RV14113A Carrier Ceiling Unit Rem 68RV0011LA	H ANY COLEMAN-I PAIR CONDITIONE 8330-5221 ACING A CARRIER TOP HEAT PUMP at Pump Ducted 99-00468-06 99-00468-26 ofile H/P Ducted 99-00468-13 99-00468-33 Heat Pump Ducted tote H/P Ducted 99-00469-13	White Black White
FOR USE WIT ROOF TOI 60559 IF REPL ROOF Carrier Roof Top He Stand 68RV11112A 68RV11112A 68RV11112A 68RV14113A 68RV14113A Carrier Ceiling Unit Rem 68RV0011LA	H ANY COLEMAN-I PAIR CONDITIONE 8330-5221 ACING A CARRIER TOP HEAT PUMP at Pump Ducted dard H/P Ducted 99-00468-06 99-00468-26 ofile H/P Ducted 99-00468-13 99-00468-33 Heat Pump Ducted note H/P Ducted	White Black White Black White Black
FOR USE WIT ROOF TOI 60559 IF REPL ROOF Carrier Roof Top He Stand 68RV11112A 68RV11112A 68RV14113A 68RV14113A 68RV14113A Carrier Ceiling Unit Rem 68RV0011LA Remote 68RV0011KS	H ANY COLEMAN-I PAIR CONDITIONE 8330-5221 ACING A CARRIER TOP HEAT PUMP at Pump Ducted dard H/P Ducted 99-00468-06 99-00468-26 ofile H/P Ducted 99-00468-13 99-00468-33 Heat Pump Ducted ote H/P Ducted 99-00469-13 e H/P Ducted Thick 99-00469-36	White Black White Black White White
FOR USE WIT ROOF TOI 60559 IF REPL ROOF Carrier Roof Top He Stand 68RV11112A 68RV11112A 68RV14113A 68RV14113A 68RV14113A Carrier Ceiling Unit Rem 68RV0011LA Remote 68RV0011KS USE THIS	H ANY COLEMAN-I PAIR CONDITIONE 8330-5221 ACING A CARRIER TOP HEAT PUMP at Pump Ducted 99-00468-06 99-00468-26 ofile H/P Ducted 99-00468-13 99-00468-33 Heat Pump Ducted ote H/P Ducted 99-00469-13 H/P Ducted Thick 99-00469-36 COLEMAN ADAPTE	White Black White Black White Black White R
FOR USE WIT ROOF TOI 60559 IF REPL ROOF Carrier Roof Top He Stand 68RV11112A 68RV11112A 68RV11112A Corrier Ceiling Unit Rem 68RV0011LA Remote 68RV0011KS USE THIS FOR USE WIT	H ANY COLEMAN-I PAIR CONDITIONE 8330-5221 ACING A CARRIER TOP HEAT PUMP at Pump Ducted dard H/P Ducted 99-00468-06 99-00468-26 ofile H/P Ducted 99-00468-13 99-00468-33 Heat Pump Ducted ote H/P Ducted 99-00469-13 e H/P Ducted Thick 99-00469-36	White Black White Black White Black White R
FOR USE WIT ROOF TOI 60559 IF REPL ROOF Carrier Roof Top He Stand 68RV11112A 68RV11112A 68RV11112A Corrier Ceiling Unit Rem 68RV0011LA Remote 68RV0011KS USE THIS FOR USE WIT	H ANY COLEMAN-I PAIR CONDITIONE 8330-5221 ACING A CARRIER TOP HEAT PUMP at Pump Ducted 99-00468-06 99-00468-26 ofile H/P Ducted 99-00468-13 99-00468-33 Heat Pump Ducted tote H/P Ducted 99-00469-13 H/P Ducted Thick 99-00469-36 COLEMAN ADAPTE H ANY COLEMAN-I	White Black White Black White Black White R

COAST EXCLUSIVE BRANDS: $COLEMAN^{\mathbb{R}}$ -MACH $^{\mathbb{R}}$







<u>Cool off your RV fast</u> with CHILLGRILLE REPLACEMENT CEILING ASSEMBLY for Ducted Air Conditioners

Exclusive Direct-Flow Louver System provides cool air where you need it for personalized comfort in any RV!

- **OPEN** the specially designed louvers to channel cool air straight down into the cabin.
- CLOSE the louvers to divert cool air through your existing duct system.
- Exclusive EZReach Filter System provides quick access to the washable air filter.

• Model 8330 is for use with all 8000 and 9000 Series Coleman®-Mach® air conditioners with

- Simply loosen the fastener and swing out the grille to remove the filter.
- Easy installation with fully illustrated instructions.
- Slender profile provides plenty of overhead clearance.

lateral duct and straight through duct systems. To determine if this Chillgrille™ fits your unit, simply remove the existing plastic ceiling assembly inside your RV. If your unit looks like either of the pictures shown, you can use one of the Model 8330 units shown below.





Model 8330 Series Chillgrille:

- 64955 Chillgrille for 8000 and 9000 Series Coleman Mach ducted air conditioners #8330A6331 1
- 60775 Chillgrille without Control Package, for ducted straight-thru systems, to duct supply air towards the front and rear of the coach #8330B6301 <u>1</u>

61388 <u>NEW!</u> Chillgrille Ceiling Assembly, Cool Only, for lateral ducting systems to duct supply air towards the sides of the coach #8330B633 1

RVP REPLACEMENT SHROUDS FOR COLEMAN®-MACH® AIR CONDITIONERS

"D" SERIES SHROUD

Fits the "D" Series of A/Cs. Horizontal vents and no decals or embossing. Works on all 8000 model series A/Cs as well as all 7000 models. Co-polymer polypropylene material is paintable. Better UV protection. As good or better impact resistant. Strong 2-piece inter-lock construction. Smaller footprint on roof.

D-Series Shroud, 13.5" x 26" x 37": 66578 Arctic White #8335A5261 <u>12</u> 60773 Black #8335A5291 <u>1</u>

MINI-MACH SHROUD

Coleman-Mach Shroud for Mini-Mach: **60827** Arctic White *#6727-3761* ◆ <u>1</u>








ON

211-1



RVP COLEMAN-MACH A/C THERMOSTAT INFORMATION

Wall thermostat reference guide. White.

64680 A-1, 24 VAC, Heat/Cool, no display #7330B3441 1 61962 A-1, 2-stage, Heat/Cool, with display #6636-3441 1 60277 A-1, Single Stage, Heat/Cool, no display, no plugs #7330G3351 1 61357 NEW! A-1, Single Stage, Cool ONLY, no display, no plugs #7330F3361 1 64681 ICM, 24 VAC, Heat/Cool, with display #8330A3241 1 65659 ICM. Single Stage for Heat Pump, with Display, no plugs #8530A3451 1 69845 ICM, Single Stage, Heat/Cool, with display, no plugs #8330-3362 1 66394 ICM, 2-Stage , Heat Pump #6536A3351 1



Recreation Vehicle Products. Inc.

This manual has been provided courtesy of My RV Works, Inc.

www.myrvworks.com



You can find more RV service manuals here:

www.myrvworks.com/manuals



DARREN KOEPP - OWNER, MY RV WORKS, INC.

All service manuals provided on www.myrvworks.com are believed to be released for distribution and/or in the public domain.